YOUTH INTERVENTIONS:

AN INSPECTION OF THE YOUTH JUSTICE AGENCY'S COMMUNITY INTERVENTIONS



CHILDREN ENTERING THE CRIMINAL JUSTICE FOR THE FIRST TIME

In 2011-12:

11.7%

Aged 10 to 17 years

In 2021-22:

9.5%

Aged 10 to 17 years

INDIVIDUAL CHILDREN REFERRED TO THE YOUTH JUSTICE AGENCY

In 2018-19:

977

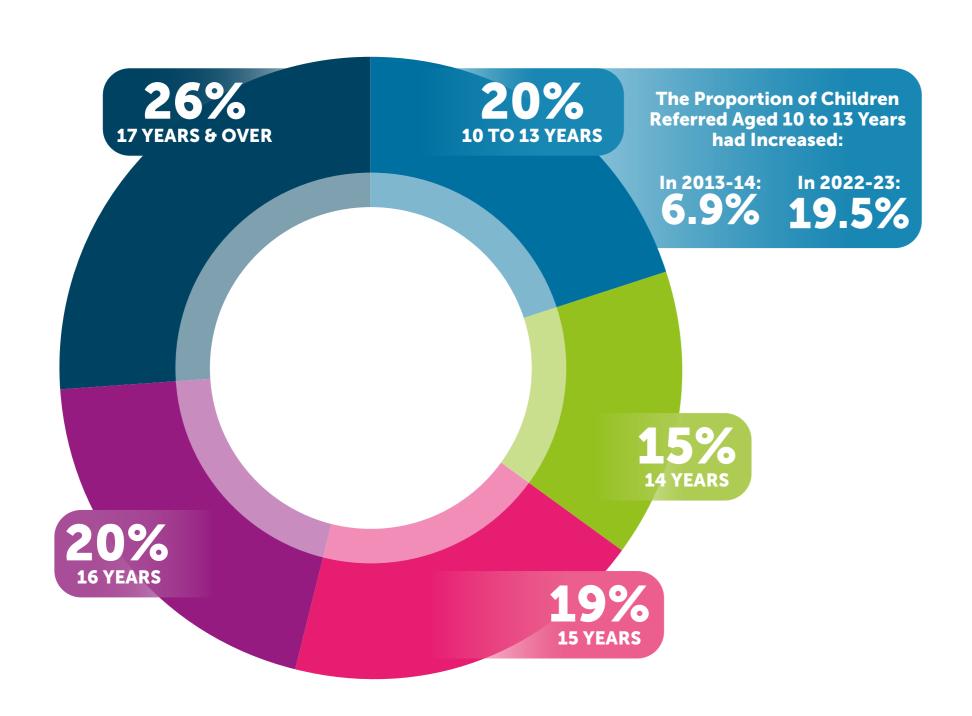
In 2022-23:

774

YOUTH INTERVENTIONS: AN INSPECTION OF THE YOUTH JUSTICE AGENCY'S COMMUNITY INTERVENTIONS



AGE AND GENDER PROFILE REFERRED TO THE YOUTH JUSTICE AGENCY



A greater proportion of males than females were referred to the Youth Justice Agency in 2022-23:




YOUTH INTERVENTIONS:

AN INSPECTION OF THE YOUTH JUSTICE AGENCY'S COMMUNITY INTERVENTIONS



WHAT DID INSPECTORS FIND?



The Youth Justice Agency (YJA) had a strong, experienced management team to support the delivery of interventions.

YJA were dedicated and demonstrated motivation and understanding of the work required to help children.

Children, parents and carers and victims described excellent relationships with YJA staff.

Staff built excellent partnerships with other organisations supporting children.

YOUTH INTERVENTIONS:

AN INSPECTION OF THE YOUTH JUSTICE AGENCY'S COMMUNITY INTERVENTIONS




WHAT NEEDS TO IMPROVE?



Better partnership working between the Youth Justice Agency and its criminal justice partners.



The vision for and strategic oversight of the youth justice system.



Enhancement in the high-quality services delivered and workload trends.



Retention of highly skilled and child-centred workforce.